BLF2324M8LS200P

Power LDMOS transistor

Rev. 2 — 1 September 2015

1. Product profile

1.1 General description

200 W LDMOS power transistor for industrial applications at frequencies from 2300 MHz to 2400 MHz.

Table 1.Typical performance

Typical RF performance at $T_{case} = 25 \ ^{\circ}C$ in a common source class-AB production test circuit.

Test signal	f	I _{Dq}	V _{DS}	P _{L(AV)}	G _p	η _D	ACPR _{5M}
	(MHz)	(mA)	(V)	(W)	(dB)	(%)	(dBc)
1-carrier W-CDMA	2300 to 2400	1740	28	60	17.2	32	-37 [1]

[1] Test signal: 3GPP test model 1; 64 DPCH; PAR = 7.2 dB at 0.01 % probability on CCDF.

1.2 Features and benefits

- Excellent ruggedness
- High efficiency
- Low thermal resistance providing excellent thermal stability
- Designed for broadband operation (2300 MHz to 2400 MHz)
- Lower output capacitance for improved performance in Doherty applications
- Designed for low memory effects providing excellent pre-distortability
- Internally matched for ease of use
- Integrated ESD protection
- Compliant to Directive 2002/95/EC, regarding Restriction of Hazardous Substances (RoHS)

1.3 Applications

 RF power amplifiers for industrial and multi carrier applications in the 2300 MHz to 2400 MHz frequency range

2. Pinning information

Pin	Description	Simplified outline	Graphic symbol
1	drain1		
2	drain2		
3	gate1	5	
4	gate2	3 4	3
5	source	[1]	
			۲ <u>۲</u>
			2 sym117

[1] Connected to flange.

3. Ordering information

Table 3. Ordering information

Type number	Packag	e	
	Name	lame Description	
BLF2324M8LS200P	-	earless flanged balanced ceramic package; 4 leads	SOT539B

4. Limiting values

Table 4. Limiting values

In accordance with the Absolute Maximum Rating System (IEC 60134).

Symbol	Parameter	Conditions	Min	Мах	Unit
V _{DS}	drain-source voltage		-	65	V
V _{GS}	gate-source voltage		-0.5	+13	V
T _{stg}	storage temperature		-65	+150	°C
Tj	junction temperature		-	200	°C
T _{case}	case temperature	[1]	-	150	°C

[1] Continuous use at maximum temperature will affect the MTTF.

5. Thermal characteristics

Table 5.Thermal characteristics

1	Symbol	Parameter	Conditions	Тур	Unit
	R _{th(j-c)}	thermal resistance from junction to case	T_{case} = 80 °C; P_L = 60 W	0.217	K/W

6. Characteristics

Table 6. DC characteristics

 $T_j = 25$ °C per section, unless otherwise specified.

Symbol	Parameter	Conditions	Min	Тур	Max	Unit
V _{(BR)DSS}	drain-source breakdown voltage	V _{GS} = 0 V; I _D = 1 mA	65	-	-	V
V _{GS(th)}	gate-source threshold voltage	V _{DS} = 10 V; I _D = 100 mA	1.5	1.9	2.3	V
I _{DSS}	drain leakage current	V _{GS} = 0 V; V _{DS} = 28 V	-	-	2.8	μA
I _{DSX}	drain cut-off current	$V_{GS} = V_{GS(th)} + 3.75 V;$ $V_{DS} = 10 V$	-	26.8	-	A
I _{GSS}	gate leakage current	V _{GS} = 11 V; V _{DS} = 0 V	-	-	280	nA
g _{fs}	forward transconductance	V _{DS} = 10 V; I _D = 5.1 A	-	1.2	-	S
R _{DS(on)}	drain-source on-state resistance	$V_{GS} = V_{GS(th)} + 3.75 V;$ I _D = 5.04 A	-	0.1	-	Ω

Table 7. RF characteristics

Test signal: 1-carrier W-CDMA, PAR = 7.2 dB at 0.01 % probability on the CCDF, 3GPP test model 1; 64 DPCH; $f_1 = 2300$ MHz; $f_2 = 2400$ MHz; RF performance at $V_{DS} = 28$ V; $I_{Dg} = 1740$ mA; $T_{case} = 25$ °C; unless otherwise specified; in a class-AB production test circuit.

By			·			
Symbol	Parameter	Conditions	Min	Тур	Max	Unit
G _p	power gain	P _{L(AV)} = 60 W	15.8	17.2	-	dB
RL _{in}	input return loss	P _{L(AV)} = 60 W	-	-11	-8	dB
η_D	drain efficiency	P _{L(AV)} = 60 W	27	32	-	%
ACPR _{5M}	adjacent channel power ratio (5 MHz)	P _{L(AV)} = 60 W	-	-37	-34	dBc

7. Test information

7.1 Ruggedness in class-AB operation

The BLF2324M8LS200P is capable of withstanding a load mismatch corresponding to VSWR = 10 : 1 through all phases under the following conditions: V_{DS} = 28 V; I_{Dq} = 1740 mA; P_L = 200 W (CW); f = 2300 MHz.

7.2 Impedance information

Table 8.Typical impedance

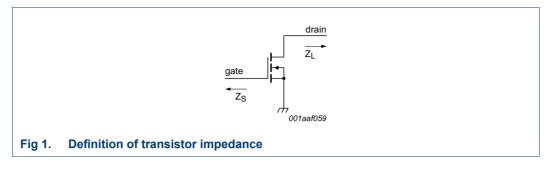
Measured load-pull data half section; $V_{DS} = 28$ V; $I_{Dq} = 860$ mA; typical values unless otherwise specified.

f	Z _S [1]	Z _L [1]
(MHz)	(Ω)	(Ω)
2300	4.24 – j6.5	1.5 – j5.4
2400	7.47 – j6.07	1.5 – j5.5

[1] Z_S and Z_L defined in Figure 1.

BLF2324M8LS200P

Power LDMOS transistor



7.3 Test circuit

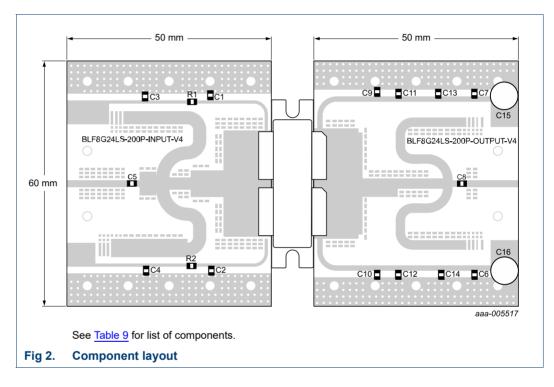


Table 9. List of components

See <u>Figure 2</u> for component layout.

The used PCB material is Rogers RO4350B with a thickness of 0.76 mm.

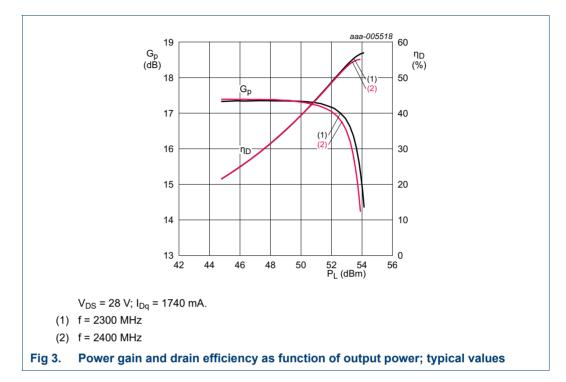
Component	Description	Value		Remarks
C1, C2, C9, C10	multilayer ceramic chip capacitor 6.8 μF [1]			
C3, C4, C6, C7	multilayer ceramic chip capacitor 1 µF [2]			
C5, C8	multilayer ceramic chip capacitor	33 pF	[1]	
C11, C12, C13, C14	multilayer ceramic chip capacitor 0.1 µF		[2]	
C15, C16	electrolytic capacitor	1000 μF; 50 V		
R1, R2	chip resistor	5.1 Ω	[3]	

[1] American Technical Ceramics type 100B or capacitor of same quality.

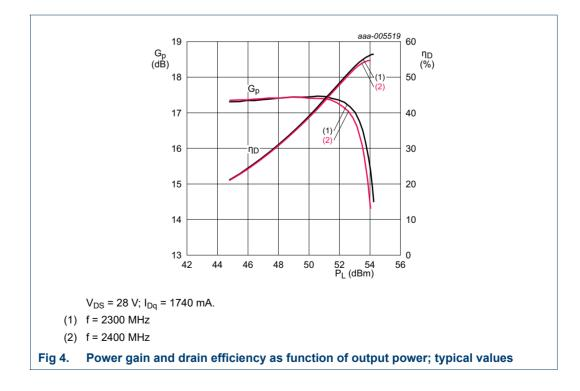
- [2] Murata or capacitor of same quality.
- [3] Vishay Dale or resistor of same quality.

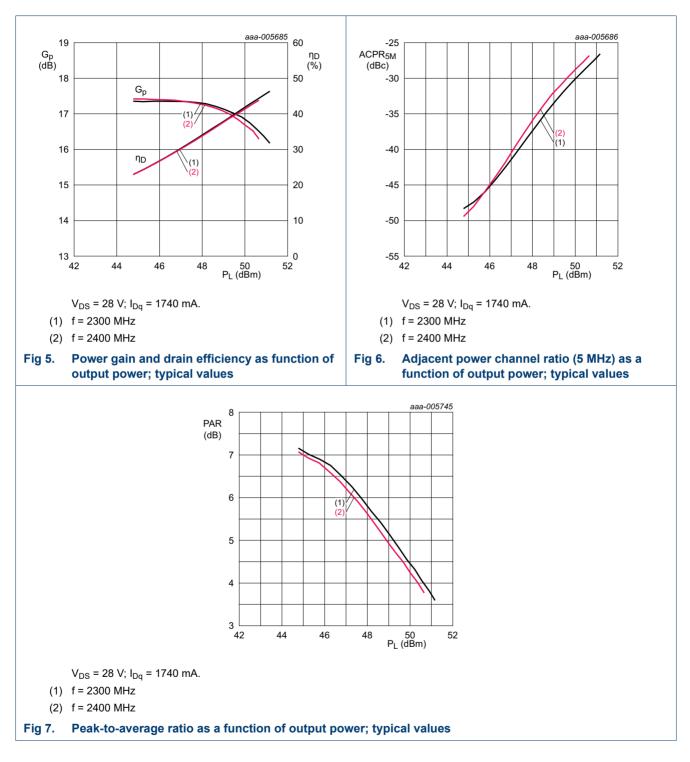
7.4 Graphical data

7.4.1 1-Tone CW



7.4.2 1-Tone CW pulsed





7.4.3 1-Carrier W-CDMA

BLF2324M8LS200P#2

8. Package outline

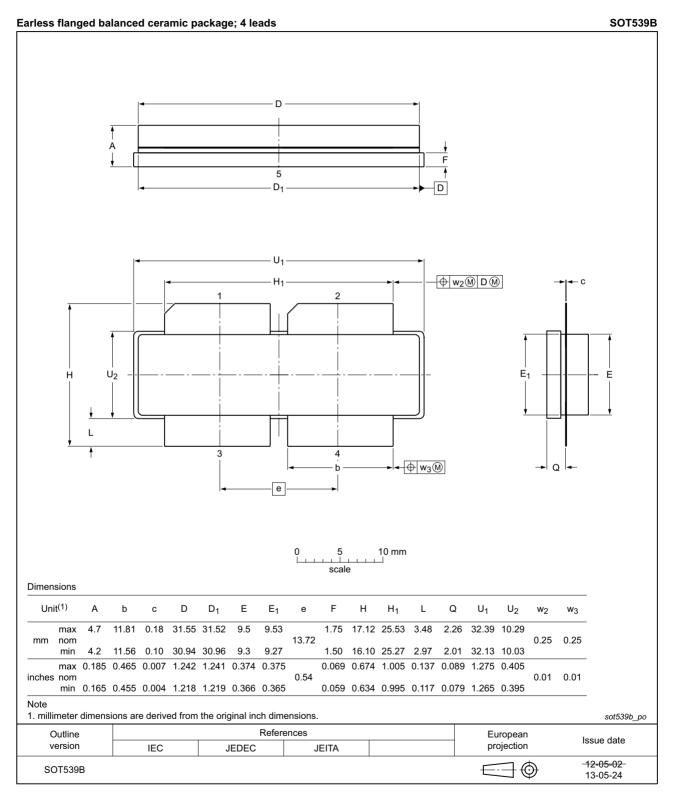


Fig 8. Package outline SOT539B

BLF2324M8LS200P#2

9. Handling information

CAUTION



This device is sensitive to ElectroStatic Discharge (ESD). Observe precautions for handling electrostatic sensitive devices.

Such precautions are described in the ANSI/ESD S20.20, IEC/ST 61340-5, JESD625-A or equivalent standards.

10. Abbreviations

Fable 10. Abbreviations					
Acronym	escription				
3GPP	3rd Generation Partnership Project				
CCDF	Complementary Cumulative Distribution Function				
DPCH Dedicated Physical Channel					
CW	Continuous Wave				
ESD	ElectroStatic Discharge				
LDMOS	Laterally Diffused Metal Oxide Semiconductor				
MTTF	Mean Time To Failure				
PAR	Peak-to-Average Ratio				
VSWR	Voltage Standing Wave Ratio				
W-CDMA	Wideband Code Division Multiple Access				

11. Revision history

Table 11.Revision history

Document ID	Release date	Data sheet status	Change notice	Supersedes	
BLF2324M8LS200P#2	20150901	Product data sheet	-	BLF2324M8LS200P v.1	
Modifications:	• The format of this document has been redesigned to comply with the new identity guidelines of Ampleon.				
	 Legal texts 	s have been adapted to	the new company	name where appropriate.	
BLF2324M8LS200P v.1	20140603	Product data sheet	-	-	

12. Legal information

12.1 Data sheet status

Document status ^{[1][2]}	Product status ^[3]	Definition
Objective [short] data sheet	Development	This document contains data from the objective specification for product development.
Preliminary [short] data sheet	Qualification	This document contains data from the preliminary specification.
Product [short] data sheet	Production	This document contains the product specification.

[1] Please consult the most recently issued document before initiating or completing a design.

[2] The term 'short data sheet' is explained in section "Definitions".

[3] The product status of device(s) described in this document may have changed since this document was published and may differ in case of multiple devices. The latest product status information is available on the Internet at URL http://www.ampleon.com.

12.2 Definitions

Draft — The document is a draft version only. The content is still under internal review and subject to formal approval, which may result in modifications or additions. Ampleon does not give any representations or warranties as to the accuracy or completeness of information included herein and shall have no liability for the consequences of use of such information.

Short data sheet — A short data sheet is an extract from a full data sheet with the same product type number(s) and title. A short data sheet is intended for quick reference only and should not be relied upon to contain detailed and full information. For detailed and full information see the relevant full data sheet, which is available on request via the local Ampleon sales office. In case of any inconsistency or conflict with the short data sheet, the full data sheet shall prevail.

Product specification — The information and data provided in a Product data sheet shall define the specification of the product as agreed between Ampleon and its customer, unless Ampleon and customer have explicitly agreed otherwise in writing. In no event however, shall an agreement be valid in which the Ampleon product is deemed to offer functions and qualities beyond those described in the Product data sheet.

12.3 Disclaimers

Limited warranty and liability — Information in this document is believed to be accurate and reliable. However, Ampleon does not give any representations or warranties, expressed or implied, as to the accuracy or completeness of such information and shall have no liability for the consequences of use of such information. Ampleon takes no responsibility for the content in this document if provided by an information source outside of Ampleon.

In no event shall Ampleon be liable for any indirect, incidental, punitive, special or consequential damages (including - without limitation - lost profits, lost savings, business interruption, costs related to the removal or replacement of any products or rework charges) whether or not such damages are based on tort (including negligence), warranty, breach of contract or any other legal theory.

Notwithstanding any damages that customer might incur for any reason whatsoever, Ampleon' aggregate and cumulative liability towards customer for the products described herein shall be limited in accordance with the *Terms and conditions of commercial sale* of Ampleon.

Right to make changes — Ampleon reserves the right to make changes to information published in this document, including without limitation specifications and product descriptions, at any time and without notice. This document supersedes and replaces all information supplied prior to the publication hereof.

Suitability for use — Ampleon products are not designed, authorized or warranted to be suitable for use in life support, life-critical or safety-critical systems or equipment, nor in applications where failure or malfunction of an

Ampleon product can reasonably be expected to result in personal injury, death or severe property or environmental damage. Ampleon and its suppliers accept no liability for inclusion and/or use of Ampleon products in such equipment or applications and therefore such inclusion and/or use is at the customer's own risk.

Applications — Applications that are described herein for any of these products are for illustrative purposes only. Ampleon makes no representation or warranty that such applications will be suitable for the specified use without further testing or modification.

Customers are responsible for the design and operation of their applications and products using Ampleon products, and Ampleon accepts no liability for any assistance with applications or customer product design. It is customer's sole responsibility to determine whether the Ampleon product is suitable and fit for the customer's applications and products planned, as well as for the planned application and use of customer's third party customer(s). Customers should provide appropriate design and operating safeguards to minimize the risks associated with their applications and products.

Ampleon does not accept any liability related to any default, damage, costs or problem which is based on any weakness or default in the customer's applications or products, or the application or use by customer's third party customer(s). Customer is responsible for doing all necessary testing for the customer's applications and products using Ampleon products in order to avoid a default of the applications and the products or of the application or use by customer's third party customer's hird party customer(s). Ampleon does not accept any liability in this respect.

Limiting values — Stress above one or more limiting values (as defined in the Absolute Maximum Ratings System of IEC 60134) will cause permanent damage to the device. Limiting values are stress ratings only and (proper) operation of the device at these or any other conditions above those given in the Recommended operating conditions section (if present) or the Characteristics sections of this document is not warranted. Constant or repeated exposure to limiting values will permanently and irreversibly affect the quality and reliability of the device.

Terms and conditions of commercial sale — Ampleon products are sold subject to the general terms and conditions of commercial sale, as published at http://www.ampleon.com/terms, unless otherwise agreed in a valid written individual agreement. In case an individual agreement is concluded only the terms and conditions of the respective agreement shall apply. Ampleon hereby expressly objects to applying the customer's general terms and conditions with regard to the purchase of Ampleon products by customer.

No offer to sell or license — Nothing in this document may be interpreted or construed as an offer to sell products that is open for acceptance or the grant, conveyance or implication of any license under any copyrights, patents or other industrial or intellectual property rights.

Export control — This document as well as the item(s) described herein may be subject to export control regulations. Export might require a prior authorization from competent authorities.

BLF2324M8LS200P#2

Non-automotive qualified products — Unless this data sheet expressly states that this specific Ampleon product is automotive qualified, the product is not suitable for automotive use. It is neither qualified nor tested in accordance with automotive testing or application requirements. Ampleon accepts no liability for inclusion and/or use of non-automotive qualified products in automotive equipment or applications.

In the event that customer uses the product for design-in and use in automotive applications to automotive specifications and standards, customer (a) shall use the product without Ampleon' warranty of the product for such automotive applications, use and specifications, and (b) whenever customer uses the product for automotive applications beyond Ampleon' specifications such use shall be solely at customer's own risk, and (c) customer fully indemnifies Ampleon for any liability, damages or failed product claims resulting from customer design and use of the product for automotive applications beyond Ampleon' standard warranty and Ampleon' product specifications.

Translations — A non-English (translated) version of a document is for reference only. The English version shall prevail in case of any discrepancy between the translated and English versions.

13. Contact information

For more information, please visit: http://www.ampleon.com

12.4 Trademarks

Notice: All referenced brands, product names, service names and trademarks are the property of their respective owners.

Any reference or use of any 'NXP' trademark in this document or in or on the surface of Ampleon products does not result in any claim, liability or entitlement vis-à-vis the owner of this trademark. Ampleon is no longer part of the NXP group of companies and any reference to or use of the 'NXP' trademarks will be replaced by reference to or use of Ampleon's own Any reference or use of any 'NXP' trademark in this document or in or on the surface of Ampleon products does not result in any claim, liability or entitlement vis-à-vis the owner of this trademark. Ampleon is no longer part of the NXP group of companies and any reference to or use of the 'NXP' trademark will be replaced by reference to or use of the 'NXP' trademark in this document or in or on the surface of Ampleon products does not result in any claim, liability or entitlement vis-à-vis the owner of this trademark. Ampleon is no longer part of the NXP group of companies and any reference to or use of the 'NXP' trademarks will be replaced by reference to or use of Ampleon's own trademarks.

For sales office addresses, please visit: http://www.ampleon.com/sales

14. Contents

Product profile 1
General description 1
Features and benefits 1
Applications 1
Pinning information 2
Ordering information 2
Limiting values 2
Thermal characteristics 2
Characteristics 3
Test information 3
Ruggedness in class-AB operation
Impedance information
Test circuit
Graphical data 5
1-Tone CW 5
1-Tone CW pulsed 5
1-Carrier W-CDMA 6
Package outline 7
Handling information 8
Abbreviations 8
Revision history 8
Legal information 9
Data sheet status 9
Definitions
Disclaimers
Trademarks
Contact information 10
Contents 11

Please be aware that important notices concerning this document and the product(s) described herein, have been included in section 'Legal information'.

© Ampleon The Netherlands B.V. 2015.

All rights reserved.

For more information, please visit: http://www.ampleon.com For sales office addresses, please visit: http://www.ampleon.com/sales

Date of release: 1 September 2015 Document identifier: BLF2324M8LS200P#2