


CLF7045T-3R3N-CA

Applications	Automotive Grade
Feature	Wire Wound Wire Wound
	Shield Magnetic Shield
	Ferrite Core Ferrite Core
	AEC-Q200 AEC-Q200
Series	CLF-CA Series / CLF7045-CA Type
Status	Production





Size		
Length(L)	7.20mm +/-0.20mm	
Width(W)	6.90mm +/-0.20mm	
Thickness(T)	4.50mm +/-0.30mm	
Recommended Land Pattern (A)	1.70mm Nom.	
Recommended Land Pattern (B)	4.40mm Nom.	
Recommended Land Pattern (C)	2.20mm Nom.	

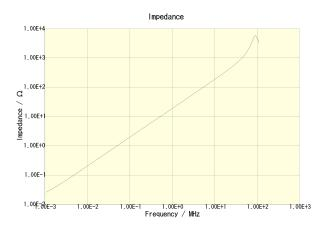
Electrical Characteristics			
Inductance	3.3uH +/-30% at 100kHz		
Rated Current (L Change) [Typ.]	5A (10% Down)		
Rated Current (Temperature Rise) [Typ.]	4.1A (30degC Rise)		
DC Resistance [Nom.]	16.4mΩ		
DC Resistance [Max.]	21.32mΩ		

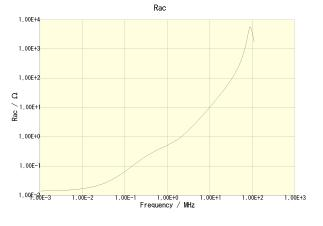
Other			
Operating Temp. Range (Including Self-Temp. Rise)	-40 to 105degC		
Soldering Method	Reflow, Iron Soldering		
AEC Q200	Yes		
Packing	Blister (Plastic)Taping [330mm Reel]		
Package Quantity	1000Pcs Min.		
Weight	0.8g		

•This PDF document was created based on the data listed on the TDK Corporation website. •All specifications are subject to change without notice. **⊗TDK** Inductors(Coils)

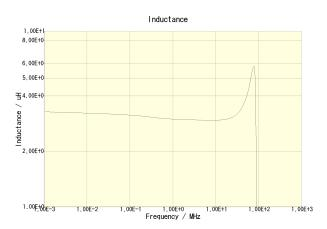
CLF7045T-3R3N-CA

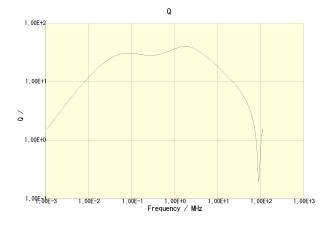
Characteristic Graphs (This is reference data, and does not guarantee the product's characteristics.)





CLF7045T-3R3N-CA





CLF7045T-3R3N-CA

CLF7045T-3R3N-CA


CLF7045T-3R3N-CA

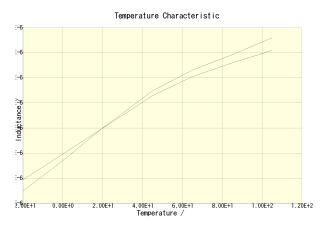
•This PDF document was created based on the data listed on the TDK Corporation website. •All specifications are subject to change without notice.



CLF7045T-3R3N-CA

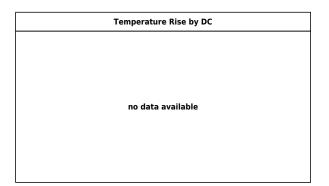
Characteristic Graphs (This is reference data, and does not guarantee the product's characteristics.)





CLF7045T-3R3N-CA(DC = 0A)

CLF7045T-3R3N-CA(DC = 2.05A)



This PDF document was created based on the data listed on the TDK Corporation website.All specifications are subject to change without notice.