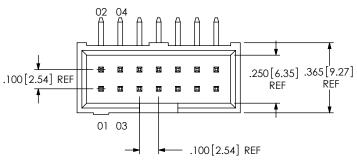
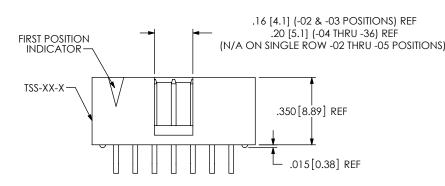
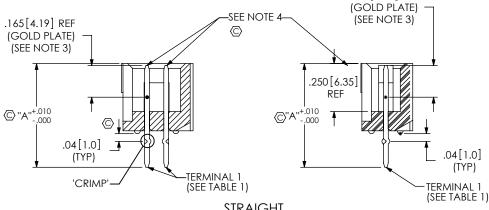


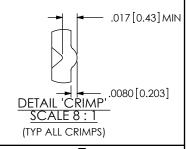
-SS: STRIPE SELECTIVE, 30µ'' Au / 50µ'' NI MIN ON CONTACT, MATTE TIN TAIL (SEE NOTE 7)







STRAIGHT (-LL IS SHOWN FOR DIMENSIONAL PURPOSES)



.165[4.19] REF

NOTES:

- 1. © REPRESENTS A CRITICAL DIMENSION.
- 2. MINIMUM PUSHOUT FORCE: 3 LB.
- 3. ASSEMBLE GOLD PLATED END AS SHOWN. 4. TERMINALS TO BE FLUSH TO .010 [.25] BELOW TOP OF SHROUD.
- 5. TSS-1XX-04-X-D-RA-XX ASSEMBLIES ARE TO BE PACKAGED IN A PT-1-24-01-40 TUBE WITH TWO TP-13 PLUGS PER TUBE (ALL POSITIONS).
- © 6. ORIENTATE PINS TO REDUCE THE NUMBER OF BANDOLIER MARKS IN THE POST AREA (SEE TABLE 2).
 - 7. AVAILABLE ON STRAIGHT LÉAD STYLES -01, -02, -03 AND ON -RA LEAD STYLE -04. MATES WITH SSW, SSQ, SSM, BCS, ESW & ESQ ONLY.

UNLESS OTHERWISE SPECIFIED. DIMENSIONS ARE IN INCHES. TOLERANCES ARE: DECIMALS **ANGLES** .XX: ±.01 [.3] .XXX: ±.005 [.13] .XXXX: ±.0020 [.051]

TERMINAL: PHOSPHOR BRONZE

PROPRIETARY NOTE THIS DOCUMENT CONTAINS INFORMATION CONFIDENTIAL AND PROPRIETARY TO SAMTEC, INC. AND SHALL NOT BE REPRODUCED OR TRANSFERRED TO OTHER DOCUMENTS OR DISCLOSED TO OTHERS OR USED FOR ANY PURPOSE OTHER THAN THAT WHICH IT WAS OBTAINED WITHOUT THE EXPRESSED WRITTEN

DO NOT SCALE DRAWING SHEET SCALE: 2:1 INSULATOR: PBT, UL 94 VO, COLOR: BLACK

(AVAILABLE IN -01 STYLE ONLY)

DESCRIPTION

SLIM TOP SHROUD TERMINAL STRIP

FAX: 812-948-5047 om code: 55322

DWG. NO TSS-1XX-XX-XXX-X-XX

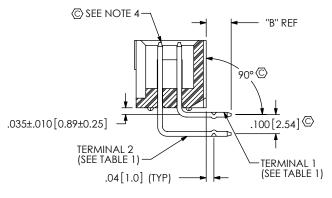
520 PARK EAST BLVD, NEW ALBANY, IN 47150

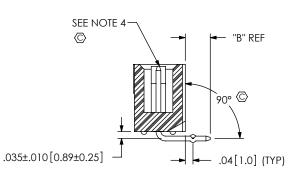
F:\DWG\MISC\MKTG\TSS-1XX-XX-XXX-X-XX-MKT.SI DDRW

JORDAN 01/23/1990 | SHEET 1 OF 2

PHONE: 812-944-6733 FA e-Mail: info@SAMTEC.com

REVISION AE



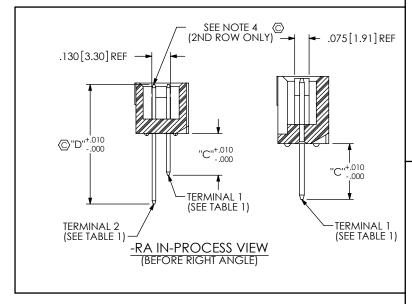


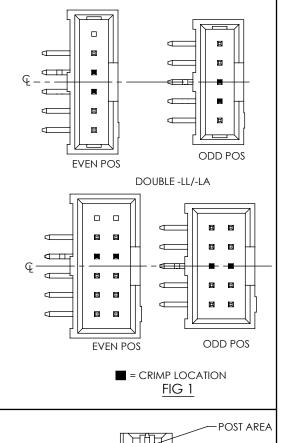
RIGHT ANGLE

(-LA IS SHOWN FOR DIMENSIONAL PURPOSES)

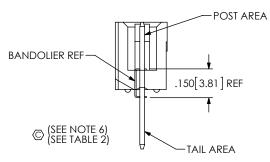
TABLE 2 (-T PLATING ONLY)							
		BAND MARKS THE POST AREA					
LEAD STYLE	PIN A	PIN B					
-01	1	1					
-02	1	1					
-03	*0	*0					
-04-RA	1	*0					
-05-RA	*0	*0					

* PINS TO BE FLIPPED OPPOSITE OF SELECTIVE PLATING BEFORE BEING INSERTED





SINGLE -LL/-LA



IN-PROCESS VIEW (-T PLATING ONLY)

TABLE 1						
LEAD STYLE	"A"	"B"	"C"	"D"	TERMINAL 1	TERMINAL 2
-01	.480[12.19]	N/A	N/A	N/A	T-1S6-17-X-2	N/A
-02	.530[13.46]	N/A	N/A	N/A	T-1S6-08-X-2	N/A
-03	.930[23.62]	N/A	N/A	N/A	T-1S6-11-X-2	N/A
-04	N/A	.130[3.30]	.280[7.11]	.830[21.08]	T-1S6-15-X-2	T-1S6-10-X-2
-05	N/A	.230[5.84]	.380[9.65]	.930[23.62]	T-1S6-09-X-2	T-1S6-11-X-2

PROPRIETARY NOTE

THIS DOCUMENT CONTAINS INFORMATION CONDENTIAL AND PROPRIETARY TO SAMTEC, INC. AND SHALL NOT BE REPRODUCED OR TRANSFERRED TO OTHER DOCUMENTS OR DISCLOSED TO OTHERS OR USED FOR ANY PURPOSE OTHER THAN THAT WHICH IT WAS OBTAINED WITHOUT THE EXPRESSED WRITTEN CONSENT OF SAMTEC, INC.

DO NOT SCALE DRAWING

SHEET SCALE: 2:1



520 PARK EAST BLVD, NEW ALBANY, IN 47150 PHONE: 812-944-6733 FAX: 812-948-5047 e-Mail: info@SAMTEC.com code: 55322

DESCRIPTION:

BY: JORDAN

SLIM TOP SHROUD TERMINAL STRIP

01/23/1990 | SHEET 2 OF 2

TSS-1XX-XX-XXX-X-XX

F:\DWG\MISC\MKTG\TSS-1XX-XX-XXX-XX-XX-MKT.SLDDRW