SMT Power Inductors

Power Beads - PA4390.XXXHLT Series









Current Rating: Over 100Apk

• Inductance Range: 100nH to 330nH

• Height: 10.0mm Max

• Footprint: 10.0mm x 7.0mm Max

Halogen Free

Electrical Specifications @ 25°C — Operating Temperature - 40°C to +130°C ⁷										
Part Number	Inductance ¹ @ 0A bc (nH +/- 15%)	Inductance ² @Irated (nH TYP)	Irated ³ (ADC)	$\begin{array}{c} \operatorname{DCR}^4\\ (\mathrm{m}\Omega \text{ nominal})\end{array}$	Saturation Current ⁵ (A TYP)			Heating Current ⁶		
					25°C	100°C	125°C	(A TYP)		
PA4390.101HLT	100	100	68	0.185+/-10%	113	86	81	68		
PA4390.121HLT	120	120	68		94	81	78			
PA4390.151HLT	150	150	68		80	75	73			
PA4390.331HLT	330	310	33		43	33	31			

NOTES:

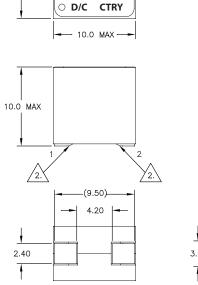
- 1. Inductance measured at 100kHz, 100mVrms.
- 2. Inductance at Irated is the value of the inductance at 25°C at the listed rated current.
- The rated current as listed is either the saturation current (25°C or 100°C) or the heating current depending on which value is lower.
- 4. The nominal DCR is measured from point (a) to point (b), as shown below on the mechanical drawing.
- 5. The saturation current is the typical current which causes the inductance to drop by 20% at the stated ambient temperatures (25°C, 100°C). This current is determined by placing the component in the specified ambient environment and applying a short duration pulse current (to eliminate self-heating effects) to the component.
- 6. The heating current is the DC current which causes the part temperature to increase by approximately 40°C when used in a typical application.

7.0 MAX

- 7. In high volt*time applications, additional heating in the component can occur due to core losses in the inductor which may neccessitate derating the current in order to limit the temperature rise of the component. To determine the approximate total losses (or temperature rise) for a given application, the coreloss and temperature rise curves can be used.
- Parts with the HLT suffix are sold in tape and reel packaging. Pulse complies to industry standard tape and reel specification EIA-481.
 - The tape and reel for this product has a width (W=24mm), pitch (Po=16mm) and depth (Ko=10.5mm). Samples of these parts can be ordered by removing the HLT suffix and replacing with HL.
- The temperature of the component (ambient plus temperature rise) must be within the stated operating temperature range.

Mechanical Schematic

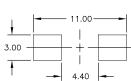
PA4390.XXXHLT



Pulse

PA4390.XXXHL







Weight 2.74/grams
Tape & Reel 300/reel

Dimensions: mm

Unless otherwise specified, all tolerances are ± 0,25

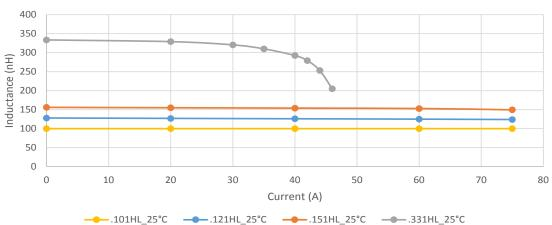
pulseelectronics.com P765.D (06/16)

SMT Power Inductors

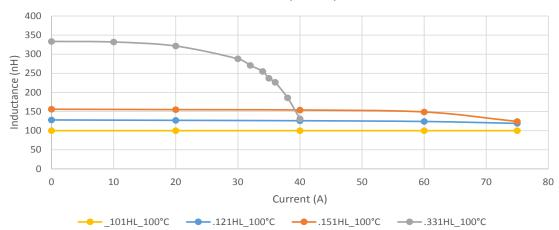
Power Beads - PA4390.XXXHLT Series



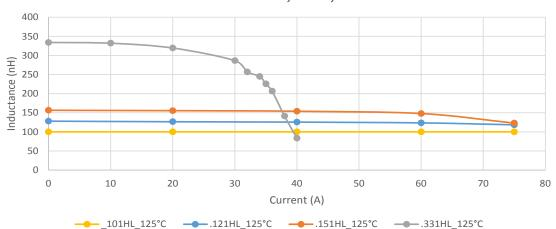




PA4390.XXXHL, Lvsl, 100°C



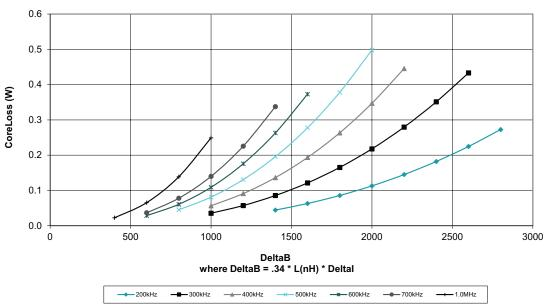
PA4390.XXXHL, Lvsl, 125°C



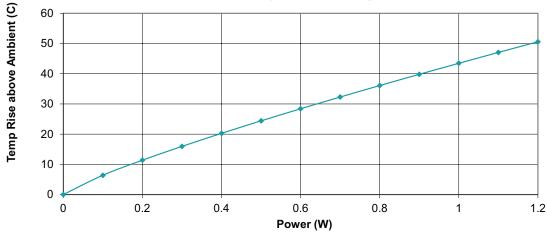
pulseelectronics.com P765.D (06/16)







PA4390.XXXHLT Temp Rise vs Power Dissipation



Total Power Dissipation (W) = CopperLoss + CoreLoss CopperLoss = Irms^2 * Rdc(mOhms) / 1000 CoreLoss = (from table)

For More Information

3

1 Of Wiole Illiotinguoti									
Pulse Worldwide	Pulse Europe	Pulse China Headquarters	Pulse North China	Pulse South Asia	Pulse North Asia				
Headquarters	Pulse Electronics GmbH	B402, Shenzhen Academy of	Room 2704/2705	135 Joo Seng Road	3F, No. 198				
12220 World Trade Drive	Am Rottland 12	Aerospace Technology Bldg.	Super Ocean Finance Ctr.	#03-02	Zhongyuan Road				
San Diego, CA 92128	58540 Meinerzhagen	10th Kejinan Road	2067 Yan An Road West	PM Industrial Bldg.	Zhongli City				
U.S.A.	Germany	High-Tech Zone	Shanghai 200336	Singapore 368363	Taoyuan County 320				
		Nanshan District	China		Taiwan R. O. C.				
		Shenzhen, PR China 518057			Tel: 886 3 4356768				
Tel: 858 674 8100	Tel: 49 2354 777 100	Tel: 86 755 33966678	Tel: 86 21 62787060	Tel: 65 6287 8998	Fax: 886 3 4356823 (Pulse)				
Fax: 858 674 8262	Fax: 49 2354 777 168	Fax: 86 755 33966700	Fax: 86 2162786973	Fax: 65 6287 8998	Fax: 886 3 4356820 (FRE)				

Performance warranty of products offered on this data sheet is limited to the parameters specified. Data is subject to change without notice. Other brand and product names mentioned herein may be trademarks or registered trademarks of their respective owners. © Copyright, 2016. Pulse Electronics, Inc. All rights reserved.

pulseelectronics.com P765.D (06/16)